MOODY'S INVESTORS SERVICE

CREDIT OPINION

16 November 2018

Update

Rate this Research

RATINGS

Zonith Bonk Die

Zenith Bank Pic	
Domicile	Lagos, Nigeria
Long Term CRR	B1
Туре	LT Counterparty Risk Rating - Fgn Curr
Outlook	Not Assigned
Long Term Debt	B2
Туре	Senior Unsecured - Fgn Curr
Outlook	Stable
Long Term Deposit	B3
Туре	LT Bank Deposits - Fgn Curr
Outlook	Stable

Please see the <u>ratings section</u> at the end of this report for more information. The ratings and outlook shown reflect information as of the publication date.

Contacts	
Akin Majekodunmi, CFA VP-Sr Credit Officer akin.majekodunmi@moo	+44.20.7772.8614 dys.com
Constantinos Kypreos Senior Vice President constantinos.kypreos@m	+357.2569.3009 oodys.com
Jean-Francois Tremblay Associate Managing Direc jean-francois.tremblay@u	
Sean Marion MD-Financial Institutions sean.marion@moodys.co	+44.20.7772.1056 m

Jorge Santos

+44.20.7772.1674

Zenith Bank Plc

Semiannual Update

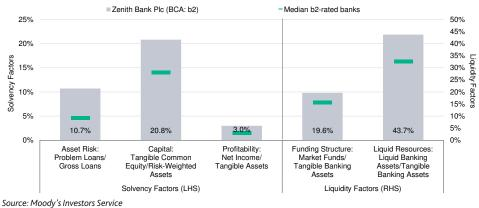
Summary

We assign local currency deposit ratings of B2/Not Prime to Zenith Bank Plc (Zenith). The long-term local currency deposit rating is underpinned by our baseline credit assessment (BCA) of b2 for Zenith. We also assign foreign currency deposit ratings of B3/Not Prime, local and foreign currency issuer ratings of B2, local currency national scale deposit ratings of Aa3.ng/NG-1, foreign currency national scale deposit ratings of A3.ng/NG-2 and a CR Assessment of B1(cr)/Not Prime (cr) to the bank.

Zenith Bank's BCA of b2 reflects (1) the bank's resilient earnings generating capacity and robust capital buffers, which together provide a cushion to withstand asset quality deterioration; (2) the bank's high liquidity buffers and a predominantly deposit funded balance sheet; and (3) the bank's robust franchise, which allows it to attract inexpensive deposits and to lend to high credit quality borrowers (relative to other Nigerian banks), resulting in relatively strong asset quality metrics and low credit costs. These strengths are balanced against (4) Nigeria's challenging operating environment which will negatively affect the bank's asset quality and revenue growth; and (5) the bank's high proportion of more confidence sensitive corporate deposits versus retail deposits.

Exhibit 1 Rating Scorecard





Credit strengths

- » Relatively solid asset quality with strong NPL coverage
- » Strong franchise which supports revenue generation and profitability, in turn supporting capital
- » Predominantly deposit funded and relatively strong liquidity buffers

Credit challenges

- » Nigeria's challenging macroeconomic environment
- » Relatively high dependence on confidence sensitive corporate deposits over retail deposits

Outlook

All ratings assigned to Zenith carry a stable outlook. The stable outlook reflects our expectations that the bank's pre-provision profits can absorb any increase in loan loss provisions and that overall, the bank's credit fundamentals will continue to compare favourably with peers despite continued pressures arising from the challenging operating environment in Nigeria.

Factors that could lead to an upgrade

Given that Zenith's BCA is already at the same level as Nigeria's issuer rating of B2, there is limited scope for an upgrade in the short term. Zenith's ratings could be upgraded if operating conditions improve and Nigeria's sovereign rating is upgraded, while the bank maintains its strong financial metrics.

Factors that could lead to a downgrade

Zenith's ratings could be downgraded if its asset quality deteriorates meaningfully, putting pressure on the bank's profitability and capital buffers. A substantial deterioration of the bank's foreign currency liquidity buffers would also likely trigger a downgrade, as would a downgrade of the sovereign itself.

Key indicators

Exhibit 2

Zenith Bank Plc (Consolidated Financials) [1]

· / · · ·						
	9-18 ²	12-17 ²	12-16 ²	12-15 ²	12-14 ²	CAGR/Avg. ³
Total Assets (NGN million)	5,617,785	5,595,253	4,739,825	4,006,842	3,755,264	11.3 ⁴
Total Assets (USD million)	15,407	15,542	15,048	20,130	20,521	-7.4 ⁴
Tangible Common Equity (NGN million)	752,684	798,953	687,887	586,206	543,818	9.1 ⁴
Tangible Common Equity (USD million)	2,064	2,219	2,184	2,945	2,972	-9.3 ⁴
Problem Loans / Gross Loans (%)	-	4.7	3.0	2.2	0.7	2.6 ⁵
Tangible Common Equity / Risk Weighted Assets (%)	-	20.8	18.1	18.2	17.4	18.6 ⁶
Problem Loans / (Tangible Common Equity + Loan Loss Reserve) (%)	-	11.1	9.4	7.0	2.1	7.4 ⁵
Net Interest Margin (%)	5.5	5.2	5.6	5.9	6.4	5.7 ⁵
PPI / Average RWA (%)	-	7.7	5.3	4.7	4.2	5.5 ⁶
Net Income / Tangible Assets (%)	3.4	3.2	2.7	2.6	2.6	2.9 ⁵
Cost / Income Ratio (%)	50.1	42.9	48.0	51.2	55.3	49.5 ⁵
Market Funds / Tangible Banking Assets (%)	22.5	19.6	17.6	16.1	9.7	17.1 ⁵
Liquid Banking Assets / Tangible Banking Assets (%)	41.2	43.6	43.1	42.3	45.8	43.2 ⁵
Gross Loans / Due to Customers (%)	63.1	65.5	79.1	79.5	69.3	71.3 ⁵
· · · · · · · · · · · · · · · · · · ·						

[1] All figures and ratios are adjusted using Moody's standard adjustments. [2] Basel II; IFRS. [3] May include rounding differences due to scale of reported amounts. [4] Compound Annual Growth Rate (%) based on time period presented for the latest accounting regime. [5] Simple average of periods presented for the latest accounting regime. [6] Simple average of Basel II periods presented.

Source: Moody's Financial Metrics

This publication does not announce a credit rating action. For any credit ratings referenced in this publication, please see the ratings tab on the issuer/entity page on www.moodys.com for the most updated credit rating action information and rating history.

Profile

Zenith Bank Plc (Zenith) is a full-service commercial bank that offers corporate banking, commercial and consumer banking, personal and private banking, trade services and foreign exchange and treasury and cash management services. It was established in May 1990, and commenced operations in July of the same year as a commercial bank. Zenith became a public limited company on June 17, 2004 and was listed on the Nigerian Stock Exchange (NSE) on October 21, 2004 following a highly successful Initial Public Offering (IPO).

As of September 2018, Zenith reported consolidated total assets of NGN5.6 trillion (about \$15.4 billion).

Detailed credit considerations

Strong asset quality metrics underpinned by a conservative approach to risk

Despite a slight reduction in total nonperforming loans (Naira 103.3 billion in June 2018 vs. Naira 105.9 billion in YE 2017), the NPL ratio increased (adjusted NPL ratio of 4.9% as of June 2018 vs. 4.7% in YE 2017) due to a contraction in the loan portfolio. There was an increase in NPLs in the oil & gas sector, which now represents 45.5% of total NPLs, and is largely on account of borrowers in the upstream/ extractive sector. Nevertheless, Zenith Bank maintains a strong credit profile with a solid NPL coverage ratio of 229% (including regulatory reserves), which compares positively against b2 rated banks. Zenith's NPLs remain below system-wide NPLs (12.45% in June 2018) and we expect continued stability in Zenith's NPLs over the next 12 to 18 months as macroeconomic conditions in Nigeria gradually improve.

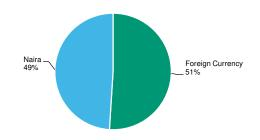
The bank's asset quality metrics compare favorably to its Nigerian peers and are on account of its exposure to debtors with relatively stronger credit profiles, such as large and diversified Nigerian conglomerates. The bank also adopts a prudent approach to risk management which includes conservative underwriting standards and the use of thorough risk management procedures. The bank's conservative stance was demonstrated in the 2009 banking crisis when reported NPLs peaked at just 6.5%, compared to around 37% for the banking system.

However, some aspects of the bank's current loan portfolio are credit negative, in our view. Though lower than the banking system average, we view the bank's exposure to foreign currency denominated loans (51% of total loans as of June 2018) as a weakness (see Exhibit 3). The foreign currency denominated portfolio exposes the bank's borrowers to the exchange rate volatility of the Naira, though we note that the bank has restructured many of these loans and, as such, they remain performing. Additionally, Zenith Bank's loan portfolio is concentrated; single name concentration risk is indicated by the bank's top 20 borrowers, which make up over 90% of the bank's tangible capital, exposing capital to significant erosions if one or a few of the top obligors default. It should be noted, however, that Zenith's level of concentration risk is significantly less than that witnessed in other Nigerian banks.

Exhibit 3

Zenith foreign currency loans exposure is high at 51.0% of total loans

Currency of Loans and Advances as of June 2018

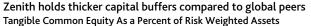


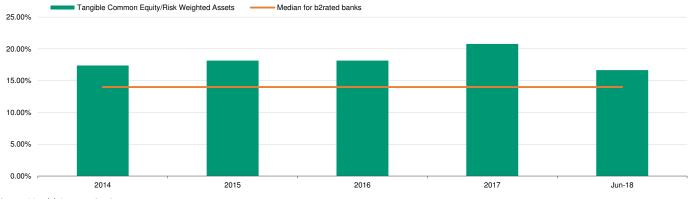
Source: Banks financials statements and presentations; Moody's Investors Service

Solid capital buffers reinforced by a robust franchise which supports profitability

Zenith Bank's credit profile is also underpinned by robust capital buffers. As of June 2018 tangible common equity as a percentage of riskweighted assets stood at 16.7%. Zenith's ratio is significantly higher than the global b2 BCA peer median of 14.0%. Going forward, we expect the bank's capitalisation to remain strong, primarily because of Zenith's resilient profitability metrics. Over H1 2018 Zenith had a return on assets of 3.0% (vs. 3.4% in H1 2017), in line with its 3 year average and significantly better than the global b2 BCA peer median of around 1.5%. Profitability is supported by the bank's robust franchise which allows it to attract cheaper deposits and lend to high credit quality borrowers (relative to other Nigerian banks), resulting in relatively low credit costs. This has allowed Zenith to keep its funding cost low (3.4% in H1 2018) supporting profitability in light of a fall in interest income (-13% in H1 2018 vs. H1 2017) due to a contraction of the loan portfolio and a fall in Nigerian government yields. Over the medium-term we expect Zenith's profitability to continue to comfortably absorb the cost of risk emanating from its loan portfolio.

Exhibit 4





Source: Moody's Investors Service

That said, we view Zenith's reported capitalization as being moderated by the bank's exposure to foreign currency loans and to the government of Nigeria. Government securities are risk-weighted at zero under the domestic regulatory framework, as such, in order to more fully capture the risks associated with government bonds, our practice globally is to assign a risk-weight to sovereign debt holdings, as per the Basel Committee. For a sovereign rated B2, we assign a 100% risk-weighting to government securities. Regarding the bank's exposure to foreign currency loans, the bank's capital is vulnerable to a further depreciation of the Naira against foreign currencies, especially the US dollar, as naira depreciation will inflate risk-weighted assets.

However, our scenario analysis shows that the bank's solvency remains robust even under a stressed scenario given the bank's high capital buffers.

Low reliance on market funding and high liquidity buffers moderated by predominantly corporates deposits

Our BCA also reflects the bank's solid liability profile. The bank is predominantly deposit funded with a low reliance on more sensitive market funds (deposits made up about 62.7% of the bank's funding sources in H1 2018). However, we note that the majority of deposits are corporate deposits (about 55%) which we consider to be more market sensitive and expensive than retail deposits.

The bank also has a robust foreign currency liquidity profile with a dollar liquid assets to total dollar deposits at 59.7% as of June 2018. Overall, the bank's liquidity profile is stronger than international peers with the liquid banking assets to tangible banking assets ratio at 43.1% as of June 2018 vs. a median for its b2-BCA peers of 32.5%.

Support and structural considerations

Government support

Given that Zenith's BCA is at the same level as the Nigerian government's issuer rating of B2, stable, we do not incorporate any rating uplift on the bank's BCA despite Moody's assessment of a 'High' probability of support in case of financial stress, given the strong market position of the bank (2nd largest bank in Nigeria with a market share of 14.75% of total assets and designated a 'Systemically Important Bank').

We assign Foreign Currency Deposit Ratings of B3/Not Prime to Zenith, which are constrained by a foreign currency deposit ceiling, due to the convertibility risks associated with foreign currency deposits.

Counterparty Risk Ratings (CRR)

Counterparty Risk Ratings are opinions of the ability of entities to honour the uncollateralized portion of non-debt counterparty financial liabilities (CRR liabilities) and also reflect the expected financial losses in the event such liabilities are not honoured. CRR liabilities typically relate to transactions with unrelated parties. Examples of CRR liabilities include the uncollateralized portion of payables arising from derivatives transactions and the uncollateralized portion of liabilities under sale and repurchase agreements. CRRs are not applicable to funding commitments or other obligations associated with covered bonds, letters of credit, guarantees, servicer and trustee obligations, and other similar obligations that arise from a bank performing its essential operating functions.

Zenith's CRR Rating is positioned at B1/Not Prime.

Counterparty risk assessment

CR Assessments are opinions of how counterparty obligations are likely to be treated if a bank fails and are distinct from debt and deposit ratings in that they (1) consider only the risk of default rather than the likelihood of default and the expected financial loss suffered in the event of default, and (2) apply to counterparty obligations and contractual commitments rather than debt or deposit instruments. The CR assessment is an opinion of the counterparty risk related to a bank's covered bonds, contractual performance obligations (servicing), derivatives (e.g., swaps), letters of credit, guarantees and liquidity facilities.

Zenith's CR Assessment is positioned at B1(cr)/Not Prime(cr).

The CR Assessment is positioned one notch above the Adjusted BCA of b2, and therefore above the deposit ratings, reflecting our view that its probability of default is lower than that of deposits. We believe senior obligations represented by the CR Assessment will be more likely preserved in order to limit contagion, minimize losses and avoid disruption of critical functions.

National scale rating

Zenith's national scale ratings of Aa3.ng/NG-1 for local currency deposits and A3.ng/NG-2 for foreign currency deposits are generated from the bank's global scale ratings through maps specific to each country. NSRs are not intended to rank credits across multiple countries; instead they provide a measure of relative creditworthiness within a single country (Nigeria in the case of Zenith). Moody's NSRs are given a two-letter suffix to distinguish them from the agency's Global Scale Ratings. For example, NSRs in Nigeria have the country abbreviation "ng".

Zenith's national scale ratings capture the bank's (1) robust capital buffers, which provide a relatively thick cushion to withstand asset quality deterioration; (2) low stock of reported NPLs; (3) high liquidity buffers, complimenting a predominantly deposit funded balance sheet; and (4) a strong and well-established franchise, which allows the bank to attract inexpensive deposits and to lend to high credit quality borrowers (relative to other Nigerian banks), resulting in relatively low NPLs and credit costs. These strengths are partially moderated by the bank's high proportion of more confidence sensitive corporate deposits versus retail deposits.

Rating methodology and scorecard factors

Exhibit 5 Zenith Bank Plc

Zenith Bank Plc							
Macro Factors							
•	'ery eak +	100%					
Factor		Historic Ratio	Initial Score	Expected Trend	Assigned Score	Key driver #1	Key driver #2
Solvency							
Asset Risk							
Problem Loans / Gross Loans		4.7%	b3	$\leftarrow \rightarrow$	b3		
Capital							
TCE / RWA		20.8%	ba1	$\downarrow\downarrow$	ba3	Expected trend	
Profitability							
Net Income / Tangible Assets		3.0%	ba1	$\leftarrow \rightarrow$	ba2	Expected trend	
Combined Solvency Score			ba3		b1		
Liquidity							
Funding Structure							
Market Funds / Tangible Banking Assets		19.6%	b3	$\leftarrow \rightarrow$	b3		
Liquid Resources							
Liquid Banking Assets / Tangible Banking Asset	S	43.7%	b1	\downarrow	b2	Expected trend	
Combined Liquidity Score			b2		b3		
Financial Profile					b2		
Business Diversification					0		
Opacity and Complexity					0		
Corporate Behavior					0		
Total Qualitative Adjustments					0		
Sovereign or Affiliate constraint:					B2		
Scorecard Calculated BCA range					b1-b3		
Assigned BCA					b2		
Affiliate Support notching					0		
Adjusted BCA					b2		

Instrument class	Loss Given Failure notching	Additional I Notching	Preliminary Rating Assessment	Government Support notching	Local Currency Rating	Foreign Currency Rating
Counterparty Risk Rating	1	0	b1	0	B1	B1
Counterparty Risk Assessment	1	0	b1 (cr)	0	B1 (cr)	
Deposits	0	0	b2	0	B2	B3
Senior unsecured bank debt	0	0	b2	0	B2	B2

[1] Where dashes are shown for a particular factor (or sub-factor), the score is based on non-public information. Source: Moody's Financial Metrics

Ratings

Exhibit 6	
Category	Moody's Rating
ZENITH BANK PLC	
Outlook	Stable
Counterparty Risk Rating	B1/NP
Bank Deposits -Fgn Curr	B3/NP
Bank Deposits -Dom Curr	B2/NP
Baseline Credit Assessment	b2
Adjusted Baseline Credit Assessment	b2
Counterparty Risk Assessment	B1(cr)/NP(cr)
Issuer Rating	B2
Senior Unsecured	B2
ST Issuer Rating	NP

Source: Moody's Investors Service

© 2018 Moody's Corporation, Moody's Investors Service, Inc., Moody's Analytics, Inc. and/or their licensors and affiliates (collectively, "MOODY'S"). All rights reserved. CREDIT RATINGS ISSUED BY MOODY'S INVESTORS SERVICE, INC. AND ITS RATINGS AFFILIATES ("MIS") ARE MOODY'S CURRENT OPINIONS OF THE RELATIVE FUTURE CREDIT RISK OF ENTITIES, CREDIT COMMITMENTS, OR DEBT OR DEBT-LIKE SECURITIES, AND MOODY'S PUBLICATIONS MAY INCLUDE MOODY'S CURRENT OPINIONS OF THE RELATIVE FUTURE CREDIT RISK OF ENTITIES, CREDIT COMMITMENTS, OR DEBT OR DEBT-LIKE SECURITIES. MOODY'S DEFINES CREDIT RISK AS THE RISK THAT AN ENTITY MAY NOT MEET ITS CONTRACTUAL, FINANCIAL OBLIGATIONS AS THEY COME DUE AND ANY ESTIMATED FINANCIAL LOSS IN THE EVENT OF DEFAULT. CREDIT RATINGS DO NOT ADDRESS ANY OTHER RISK, INCLUDING BUT NOT LIMITED TO: LIQUIDITY RISK, MARKET VALUE RISK, OR PRICE VOLATILITY. CREDIT RATINGS AND MOODY'S OPINIONS INCLUDED IN MOODY'S PUBLICATIONS ARE NOT STATEMENTS OF CURRENT OR HISTORICAL FACT. MOODY'S PUBLICATIONS MAY ALSO INCLUDE QUANTITATIVE MODEL-BASED ESTIMATES OF CREDIT RISK AND RELATED OPINIONS OR COMMENTARY PUBLISHED BY MOODY'S ANALYTICS, INC. CREDIT RATINGS AND MOODY'S PUBLICATIONS DO NOT CONSTITUTE OR PROVIDE INVESTMENT OR FINANCIAL ADVICE, AND CREDIT RATINGS AND MOODY'S PUBLICATIONS ARE NOT AND DO NOT PROVIDE RECOMMENDATIONS TO PURCHASE, SELL, OR HOLD PARTICULAR SECURITIES. NEITHER CREDIT RATINGS NOR MOODY'S PUBLICATIONS COMMENT ON THE SUITABILITY OF AN INVESTOR WILL, WITH DUE CARE, MAKE ITS OWN STUDY AND EVALUATION OF EACH SECURITY THAT IS UNDER CONSIDERATION FOR PURCHASE, HOLDING, OR SALE.

MOODY'S CREDIT RATINGS AND MOODY'S PUBLICATIONS ARE NOT INTENDED FOR USE BY RETAIL INVESTORS AND IT WOULD BE RECKLESS AND INAPPROPRIATE FOR RETAIL INVESTORS TO USE MOODY'S CREDIT RATINGS OR MOODY'S PUBLICATIONS WHEN MAKING AN INVESTMENT DECISION. IF IN DOUBT YOU SHOULD CONTACT YOUR FINANCIAL OR OTHER PROFESSIONAL ADVISER. ALL INFORMATION CONTAINED HEREIN IS PROTECTED BY LAW, INCLUDING BUT NOT LIMITED TO, COPYRIGHT LAW, AND NONE OF SUCH INFORMATION MAY BE COPIED OR OTHERWISE REPRODUCED, REPACKAGED, FURTHER TRANSMITTED, TRANSFERRED, DISSEMINATED, REDISTRIBUTED OR RESOLD, OR STORED FOR SUBSEQUENT USE FOR ANY SUCH PURPOSE, IN WHOLE OR IN PART, IN ANY FORM OR MANNER OR BY ANY MEANS WHATSOEVER, BY ANY PERSON WITHOUT MOODY'S PRIOR WRITTEN CONSENT.

CREDIT RATINGS AND MOODY'S PUBLICATIONS ARE NOT INTENDED FOR USE BY ANY PERSON AS A BENCHMARK AS THAT TERM IS DEFINED FOR REGULATORY PURPOSES AND MUST NOT BE USED IN ANY WAY THAT COULD RESULT IN THEM BEING CONSIDERED A BENCHMARK.

All information contained herein is obtained by MOODY'S from sources believed by it to be accurate and reliable. Because of the possibility of human or mechanical error as well as other factors, however, all information contained herein is provided "AS IS" without warranty of any kind. MOODY'S adopts all necessary measures so that the information it uses in assigning a credit rating is of sufficient quality and from sources MOODY'S considers to be reliable including, when appropriate, independent third-party sources. However, MOODY'S is not an auditor and cannot in every instance independently verify or validate information received in the rating process or in preparing the Moody's publications.

To the extent permitted by law, MOODY'S and its directors, officers, employees, agents, representatives, licensors and suppliers disclaim liability to any person or entity for any indirect, special, consequential, or incidental losses or damages whatsoever arising from or in connection with the information contained herein or the use of or inability to use any such information, even if MOODY'S or any of its directors, officers, employees, agents, representatives, licensors or suppliers is advised in advance of the possibility of such losses or damages, including but not limited to: (a) any loss of present or prospective profits or (b) any loss or damage arising where the relevant financial instrument is not the subject of a particular credit rating assigned by MOODY'S.

To the extent permitted by law, MOODY'S and its directors, officers, employees, agents, representatives, licensors and suppliers disclaim liability for any direct or compensatory losses or damages caused to any person or entity, including but not limited to by any negligence (but excluding fraud, willful misconduct or any other type of liability that, for the avoidance of doubt, by law cannot be excluded) on the part of, or any contingency within or beyond the control of, MOODY'S or any of its directors, officers, employees, agents, representatives, licensors or suppliers, arising from or in connection with the information contained herein or the use of or inability to use any such information.

NO WARRANTY, EXPRESS OR IMPLIED, AS TO THE ACCURACY, TIMELINESS, COMPLETENESS, MERCHANTABILITY OR FITNESS FOR ANY PARTICULAR PURPOSE OF ANY SUCH RATING OR OTHER OPINION OR INFORMATION IS GIVEN OR MADE BY MOODY'S IN ANY FORM OR MANNER WHATSOEVER.

Moody's Investors Service, Inc., a wholly-owned credit rating agency subsidiary of Moody's Corporation ("MCO"), hereby discloses that most issuers of debt securities (including corporate and municipal bonds, debentures, notes and commercial paper) and preferred stock rated by Moody's Investors Service, Inc. have, prior to assignment of any rating, agreed to pay to Moody's Investors Service, Inc. for appraisal and rating services rendered by it fees ranging from \$1,500 to approximately \$2,500,000. MCO and MIS also maintain policies and procedures to address the independence of MIS's ratings and rating processes. Information regarding certain affiliations that may exist between directors of MCO and rated entities, and between entities who hold ratings from MIS and have also publicly reported to the SEC an ownership interest in MCO of more than 5%, is posted annually at <u>www.moodys.com</u> under the heading "Investor Relations — Corporate Governance — Director and Shareholder Affiliation Policy."

Additional terms for Australia only: Any publication into Australia of this document is pursuant to the Australian Financial Services License of MOODY'S affiliate, Moody's Investors Service Pty Limited ABN 61 003 399 657AFSL 336969 and/or Moody's Analytics Australia Pty Ltd ABN 94 105 136 972 AFSL 383569 (as applicable). This document is intended to be provided only to "wholesale clients" within the meaning of section 761G of the Corporations Act 2001. By continuing to access this document from within Australia, you represent to MOODY'S that you are, or are accessing the document as a representative of, a "wholesale client" and that neither you nor the entity you represent will directly or indirectly disseminate this document or its contents to "retail clients" within the meaning of section 761G of the Corporations Act 2001. MOODY'S credit rating is an opinion as to the creditworthiness of a debt obligation of the issuer, not on the equity securities of the issuer or any form of security that is available to retail investors. It would be reckless and inappropriate for retail investors to use MOODY'S credit ratings or publications when making an investment decision. If in doubt you should contact your financial or other professional adviser.

Additional terms for Japan only: Moody's Japan K.K. ("MJKK") is a wholly-owned credit rating agency subsidiary of Moody's Group Japan G.K., which is wholly-owned by Moody's Overseas Holdings Inc., a wholly-owned subsidiary of MCO. Moody's SF Japan K.K. ("MSFJ") is a wholly-owned credit rating agency subsidiary of MJKK. MSFJ is not a Nationally Recognized Statistical Rating Organization ("NRSRO"). Therefore, credit ratings assigned by MSFJ are Non-NRSRO Credit Ratings. Non-NRSRO Credit Ratings are assigned by an entity that is not a NRSRO and, consequently, the rated obligation will not qualify for certain types of treatment under U.S. laws. MJKK and MSFJ are credit rating agencies registered with the Japan Financial Services Agency and their registration numbers are FSA Commissioner (Ratings) No. 2 and 3 respectively.

MJKK or MSFJ (as applicable) hereby disclose that most issuers of debt securities (including corporate and municipal bonds, debentures, notes and commercial paper) and preferred stock rated by MJKK or MSFJ (as applicable) have, prior to assignment of any rating, agreed to pay to MJKK or MSFJ (as applicable) for appraisal and rating services rendered by it fees ranging from JPY200,000 to approximately JPY350,000,000.

MJKK and MSFJ also maintain policies and procedures to address Japanese regulatory requirements.

REPORT NUMBER 1149022

CLIENT SERVICES

Americas	1-212-553-1653
Asia Pacific	852-3551-3077
Japan	81-3-5408-4100
EMEA	44-20-7772-5454

MOODY'S INVESTORS SERVICE