MOODY'S INVESTORS SERVICE

CREDIT OPINION

15 September 2016

Update

Rate this Research >>

RATINGS

Zenith Bank Plc	
Domicile Lagos, Niger	ia
Long Term Debt Not Availabl	.e
Type Not Availabl	.e
Outlook Not Availabl	.e
Long Term Deposit B2	
Type LT Bank Dep Curr	osits - Fgn
Outlook Stable	

Please see the ratings section at the end of this report for more information. The ratings and outlook shown reflect information as of the publication date.

Contacts

Akin Majekodunmi, CFA VP-Senior Analyst akin.majekodunmi@moo	44-20-7772-8614
Peter Mushangwe, CFA Associate Analyst peter.mushangwe@moc	44-20-7772-5224
Constantinos Kypreos VP-Sr Credit Officer constantinos.kypreos@m	357-2569-3009 noodys.com
Jean-Francois Tremblay Associate Managing Director	44-20-7772-5653

Director jean-francois.tremblay@moodys.com

Sean Marion

44-20-7772-1056

Zenith Bank Plc

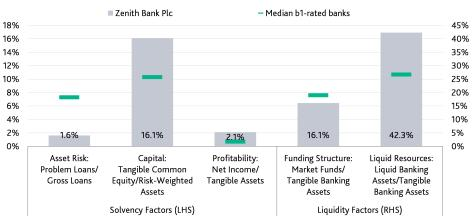
First Time Rating

Summary Rating Rationale

We assign B1/Not Prime Local Currency Deposit Ratings; B1/Not Prime Local Currency and Foreign Currency Issuer Ratings; B2/Not Prime Foreign Currency Deposit Ratings to Zenith Bank Plc (Zenith). The Local Currency Ratings are underpinned by the bank's b1 baseline credit assessment (BCA). Furthermore, we have assigned a Counterparty Risk Assessment (CR Assessment) of Ba3(cr)/Not Prime(cr) to the bank. The outlook on all the ratings is stable.

Zenith Bank's BCA of b1 reflects (1) the bank's resilient earnings generating capacity and robust capital buffers, which together provide a relatively thick cushion to withstand asset quality deterioration compared with domestic peers; (2) the bank's high liquidity buffers and a predominantly deposit funded balance sheet; and (3) the bank's robust franchise, which allows it to attract inexpensive deposits and to lend to high credit quality borrowers (relative to other Nigerian banks), resulting in relatively strong asset quality metrics and low credit costs. These strengths are balanced against (4) Nigeria's challenging operating environment which will negatively affect the bank's asset quality and revenue growth and (5) the bank's high proportion of more confidence sensitive corporate deposits versus retail deposits.

Exhibit 1 Rating Scorecard Key Financial Ratios



Source: Moody's Investors Service

Credit Strengths

» Relatively strong asset quality

Managing Director -Financial Institutions sean.marion@moodys.com

- » Strong franchise which supports profitability and capital
- » Predominantly deposit funded
- » Relatively strong liquidity buffers

Credit Challenges

- » Operates predominantly within Nigeria's challenging macroeconomic environment
- » Higher proportion of more confidence sensitive corporate deposits over retail deposits

Rating Outlook

All long term ratings assigned to Zenith carry a stable outlook. The stable outlook reflects our expectations that credit costs associated with an expected deterioration in asset quality will be absorbed by pre-provision profits and that overall, the bank's credit fundamentals will continue to compare favourably with peers in the B rating level despite continued pressures arising from the challenging operating environment in Nigeria.

Factors that Could Lead to an Upgrade

For Zenith, given that its BCA is already at the same level as Nigeria's issuer rating of B1, stable, there is limited pressure for an upgrade of the bank's ratings in the short term. However, an upgrade of Nigeria's sovereign rating and the bank demonstrating an ability to contain non-performing loans through the down cycle while maintaining good profitability and capital generation capacity would put upward pressure on its ratings.

Factors that Could Lead to a Downgrade

Zenith's ratings could be downgraded if its asset quality deteriorates meaningfully, putting pressure on the bank's profitability and capital buffers. A substantial deterioration of the bank's liquidity buffers would also likely trigger a downgrade, as would a downgrade of the sovereign itself.

Key Indicators

Exhibit 2

Zenith Bank Plc (Consolidated Financials) [1]

	6-16 ²	12-15 ²	12-14 ²	12-13 ³	12-12 ³	Avg.
Total Assets (NGN million)	4,357,296	4,006,842	3,755,264	3,143,133	2,604,504	13.7 ⁴
Total Assets (USD million)	15,410.4	20,129.8	20,520.6	19,650.7	16,679.5	-24
Tangible Common Equity (NGN million)	607,349	586,206	543,818	497,830	455,993	7.44
Tangible Common Equity (USD million)	2,148	2,945	2,971.7	3,112.4	2,920.2	-7.4 ⁴
Problem Loans / Gross Loans (%)	1.6	1.2	0.7	1.1	1.4	1.2 ⁵
Tangible Common Equity / Risk Weighted Assets (%)	16.1	17.9	17.4	19.6	20.5	17.1 ⁶
Problem Loans / (Tangible Common Equity + Loan Loss Reserve) (%)	5.7	4	2.1	2.6	3	3.5 ⁵
Net Interest Margin (%)	6.3	5.9	6.4	7.2	6.7	6.5 ⁵
PPI / Average RWA (%)	4.4	4.7	4.2	4.9	5.3	4.4 ⁶
Net Income / Tangible Assets (%)	2.1	2.6	2.6	3	3.9	2.8 ⁵
Cost / Income Ratio (%)	51.7	51.2	55.3	55.7	52.6	53.3 ⁵
Market Funds / Tangible Banking Assets (%)	19.5	16.1	9.7	5.9	4.6	11.2 ⁵
Liquid Banking Assets / Tangible Banking Assets (%)	37.7	42.3	45.8	46.5	45.8	43.6 ⁵
Gross loans / Due to customers (%)	87.1	79.5	69.3	57.7	54.3	69.6 ⁵

[1] All figures and ratios are adjusted using Moody's standard adjustments [2] Basel II; IFRS [3] Basel I; IFRS [4] Compound Annual Growth Rate based on IFRS reporting periods [5] IFRS reporting periods have been used for average calculation [6] Basel II & IFRS reporting periods have been used for average calculation *Source: Moody's Financial Metrics*

This publication does not announce a credit rating action. For any credit ratings referenced in this publication, please see the ratings tab on the issuer/entity page on www.moodys.com for the most updated credit rating action information and rating history.

Detailed Rating Considerations

NIGERIA'S 'VERY WEAK +' MACRO PROFILE

Our methodology comprises an assessment of a bank's operating environment which, for Zenith, is based on our assessment of Nigeria's macro profile, where the bank conducts most of its business.

We assign a 'Very Weak +' macro profile score to Nigeria, reflecting the country's fiscal and economic dependence on the oil and gas sector and its high dollarization, which pose asset quality volatility and liquidity challenges, as well as Nigeria's evolving institutions and relatively high level of corruption (based on indices from the World Bank).

While the banks' operating environment is difficult, the Nigerian financial system has also shown strong resilience to shocks and it presents sizable growth opportunities given low banking penetration, especially in the profitable retail and SME space, which will allow the banking sector to expand steadily.

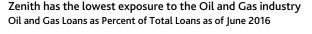
STRONG ASSET QUALITY METRICS UNDERPINNED BY A CONSERVATIVE APPROACH TO RISK

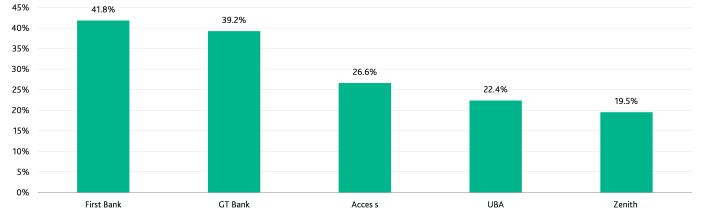
A key strength of Zenith Bank's credit profile is its consistently low level of adjusted NPLs. While the bank reported NPL ratio was 2.3% at half-year 2016, we adjust this metric to arrive at a ratio of 1.6%, which we view as more comparable with peers internationally, whereby we add individually impaired loans to the loans that are overdue by more than 90 days but not impaired. Additionally, NPLs are covered by provisions that amount to 159% of doubtful credit, when measured against our adjusted NPL ratio, or 110% of reported NPLs.

The bank's low NPLs are on account of its exposure to debtors with relatively stronger credit profiles (versus the exposures of Zenith's peers) such as large and diversified Nigerian conglomerates. The bank also adopts a prudent approach to risk management which includes conservative underwriting standards and the use of robust internal procedures. The bank's conservative stance was demonstrated in the last crisis (2009) when reported NPLs peaked at just 6.5% compared to greater than 37% for the banking system.

However, we view aspects of the bank's current loan portfolio negatively. Though lower than the banking system average of 50%, we view the bank's exposure to foreign currency denominated loans (36% of total loans as of June 2016) as a weakness. The foreign currency denominated portfolio exposes the bank's borrowers to the exchange rate volatility of the Naira, although we recognise that NPLs in foreign currency are low to date. Additionally, Zenith Bank's loan portfolio is concentrated; single name concentration risk is indicated by the bank's top 20 borrowers, which make up 98% of the bank's tangible capital, exposing capital to significant erosions if one or a few of the top obligors default. It should be noted, however, that Zenith's level of concentration risk is significantly less than that witnessed in other Nigerian banks. Lastly, though we view the bank's recent vintage oil and gas sector exposure as a weakness (19.5% of total loans) given the lower oil price environment, it is lower than the first tier bank average of 28%.

Exhibit 3





Source: Banks financials statements and presentations; Moody's Investors Service

Overall, over a business cycle, we would expect Zenith's asset quality metrics to exhibit significantly lower volatility than those likely to be witnessed in the broader banking system.

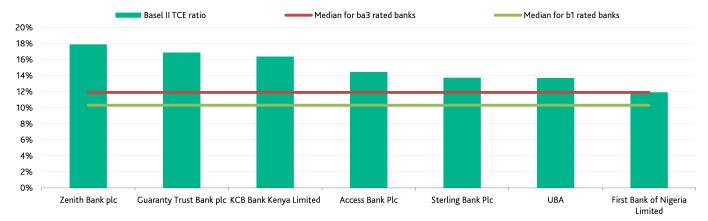
SOLID CAPITAL BUFFERS REINFORCED BY ROBUST FRANCHISE WHICH SUPPORTS PROFITABILITY

Zenith Bank's credit profile is also underpinned by robust capital buffers. As of June 2016 tangible common equity as a percentage of risk-weighted assets stood at 16.1%, although this is a reduction from 17.9% as of end of 2015. Zenith's ratio is significantly higher than the global b1 BCA peer median of 10.3%.

Going forward, we expect the bank's capitalisation to remain strong, primarily because of Zenith's resilient profitability metrics. Zenith's net income to tangible assets has remained fairly stable over the last year and was 2.9% as of June 2016, significantly better than the global b1 BCA peer median of 0.7%. Profitability is supported by the banks robust franchise which allows it to attract cheap deposits and lend to high credit quality borrowers (relative to other Nigerian banks), resulting in relatively low credit costs.

Exhibit 4

Zenith holds thicker capital buffers compared to peers Tangible Common Equity As a Percent of Risk Weighted Assets as of December 2015



Source: Moody's Investors Service

That said, we view Zenith's reported capitalization as being moderated by the bank's exposure to foreign currency loans and to the government of Nigeria. Government securities are risk-weighted at zero under the domestic regulatory framework, as such, in order to more fully capture the risks associated with government bonds, our practice globally is to assign a risk-weight to sovereign debt holdings, as per the Basel Committee. For a sovereign rated B1, stable like Nigeria, we assign a 100% risk-weighting to government securities held by banks, resulting in a suppressed tangible common equity ratio. Regarding the bank's exposure to foreign currency loans, the bank's capital is vulnerable to a further depreciation of the Naira against foreign currencies, especially U.S. Dollars. 36% of the bank's loan book is denominated in foreign currency and should the Naira depreciate further this will inflate risk-weighted assets thus reducing capital ratios.

However, our scenario analysis shows that the bank's capital levels remain robust under a stressed scenario given the bank's relatively low exposure to both the oil and gas industry and foreign currency loans versus its high capital buffers.

LOW RELIANCE ON MARKET FUNDING YET PREDOMINANTLY CORPORATE DEPOSITS AND HIGH LIQUIDITY BUFFERS

Our BCA also reflects the bank's solid liability profile. The bank is predominantly deposit funded with a low reliance on more sensitive market funds (deposits make up 72% of the bank's funding sources). However, we note that the majority of deposits are corporate deposits (56.6%) which we consider to be more market sensitive than retail deposits.

Given the tight dollar liquidity environment on account of lower oil prices and the introduction of the Treasury Single Account (which requires federal government agencies to keep their excess earnings in a single account maintained with the Central Bank of Nigeria)

Zenith Bank's foreign currency deposits fell by around 35% since the beginning of 2015, adjusting out the effect of Naira depreciation. However, this decline did not pose significant risks for the bank given the bank's significant stock of high quality liquid assets in USD.

Overall, the bank continues to maintain a high liquidity ratio which provides a thick cushion, with liquid assets to total assets of 37.7% and USD liquid assets to total USD assets of around 32% as of June 2016.

Notching Considerations

GOVERNMENT SUPPORT

Given that Zenith's BCA is at the same level as the Nigerian government's issuer rating of B1, stable, we do not incorporate any rating uplift on the bank's BCA despite Moody's assessment of a 'High' probability of support in case of financial stress given the strong market position of the bank (2nd largest bank in Nigeria with a market share of 14%, by total assets). In 2013 the CBN classified Zenith bank as a Systemically Important Bank (SIB); the designation was determined by Zenith's size (total assets), interconnectedness (interbank exposures), substitutability and complexity.

The strong willingness to support the banks by the Nigerian government (B1, stable) was demonstrated in the last crisis (2009) where no bank was allowed to fail.

We assign to Zenith Foreign Currency Deposit Ratings of B2/Not Prime, which is constrained at a lower level due to the convertibility risks associated with foreign currency.

COUNTERPARTY RISK ASSESSMENT

CR Assessments are opinions of how counterparty obligations are likely to be treated if a bank fails, and are distinct from debt and deposit ratings in that they (1) consider only the risk of default rather than expected loss and (2) apply to counterparty obligations and contractual commitments rather than debt or deposit instruments. The CR Assessment is an opinion of the counterparty risk related to a bank's covered bonds, contractual performance obligations (servicing), derivatives (e.g., swaps), letters of credit, guarantees and liquidity facilities. The CR Assessment takes into account the issuer's standalone strength as well as the likelihood of affiliate and government support in the event of need, reflecting the anticipated seniority of these obligations in the liabilities hierarchy. The CR Assessment also incorporates other steps authorities can take to preserve the key operations of a bank, should it enter a resolution.

The CR Assessment is positioned at Ba3(cr)/ Not-Prime(cr). The CR Assessment is positioned one notch above the Adjusted BCA of b1, reflecting our view that its probability of default is lower than that of deposits. We believe senior obligations represented by the CR Assessment will be more likely preserved in order to limit contagion, minimize losses and avoid disruption of critical functions.

Rating Methodology and Scorecard Factors

Exhibit 5							
Zenith Bank Plc							
Macro Factors							
Weighted Macro Profile	Very Weak +	100%					
Financial Profile		-					
Factor		Historic Ratio	Macro Adjusted Score	Credit Trend	Assigned Score	Key driver #1	Key driver #2
Solvency							
Asset Risk							
Problem Loans / Gross Loans		1.6%	b2	\downarrow	b2	Single name concentration	
Capital							
TCE / RWA		16.1%	b1	\downarrow	b1	Expected trend	
Profitability							
Net Income / Tangible Assets		2.1%	ba3	$\leftarrow \rightarrow$	ba3		

Combined Solvency Score		b1		b1		
Liquidity						
Funding Structure						
Market Funds / Tangible Banking Assets	16.1%	b3	$\leftarrow \rightarrow$	b2	Deposit quality	
Liquid Resources						
Liquid Banking Assets / Tangible Banking Assets	42.3%	b1	$\leftarrow \rightarrow$	b1		
Combined Liquidity Score		b2		b2		
Financial Profile				b1		
Business Diversification				0		
Opacity and Complexity				0		
Corporate Behavior				0		
Total Qualitative Adjustments				0		
Sovereign or Affiliate constraint:				B1		
Scorecard Calculated BCA range				ba3-b2		
Assigned BCA				b1		
Affiliate Support notching				0		
Adjusted BCA				b1		

Loss Given Additional Pro		rieunnaiy Katilig	Government	Local Currency rating	Foreign	
Failure notching	notching	Assessment	Support notching		Currency rating	
1	0	ba3 (cr)	0	Ba3 (cr)		
0	0	b1	0	B1	B2	
	Failure notching 1 0	Failure notching notching 1 0 0 0				

Source: Moody's Financial Metrics

Ratings

Exhibit 6	
Category	Moody's Rating
ZENITH BANK PLC	
Outlook	Stable
Bank Deposits -Fgn Curr	B2/NP
Bank Deposits -Dom Curr	B1/NP
Baseline Credit Assessment	b1
Adjusted Baseline Credit Assessment	b1
Counterparty Risk Assessment	Ba3(cr)/NP(cr)
Issuer Rating	B1
ST Issuer Rating	NP
Source: Moody's Investors Service	

Source: Moody's Investors Service

© 2016 Moody's Corporation, Moody's Investors Service, Inc., Moody's Analytics, Inc. and/or their licensors and affiliates (collectively, "MOODV'S"). All rights reserved.

CREDIT RATINGS ISSUED BY MOODY'S INVESTORS SERVICE, INC. AND ITS RATINGS AFFILIATES ("MIS") ARE MOODY'S CURRENT OPINIONS OF THE RELATIVE FUTURE CREDIT RISK OF ENTITIES, CREDIT COMMITMENTS, OR DEBT OR DEBT-LIKE SECURITIES, AND CREDIT RATINGS AND RESEARCH PUBLICATIONS PUBLISHED BY MOODY'S ("MOODY'S PUBLICATIONS") MAY INCLUDE MOODY'S CURRENT OPINIONS OF THE RELATIVE FUTURE CREDIT RISK OF ENTITIES, CREDIT COMMITMENTS, OR DEBT OR DEBT-LIKE SECURITIES. MOODY'S DEFINES CREDIT RISK AS THE RISK THAT AN ENTITY MAY NOT MEET ITS CONTRACTUAL, FINANCIAL OBLIGATIONS AS THEY COME DUE AND ANY ESTIMATED FINANCIAL LOSS IN THE EVENT OF DEFAULT. CREDIT RATINGS DO NOT ADDRESS ANY OTHER RISK, INCLUDING BUT NOT LIMITED TO: LIQUIDITY RISK, MARKET VALUE RISK, OR PRICE VOLATILITY. CREDIT RATINGS AND MOODY'S OPINIONS INCLUDED IN MOODY'S PUBLICATIONS ARE NOT STATEMENTS OF CURRENT OR HISTORICAL FACT. MOODY'S PUBLICATIONS MAY ALSO INCLUDE QUANTITATIVE MODEL-BASED ESTIMATES OF CREDIT RISK AND RELATED OPINIONS OR COMMENTARY PUBLISHED BY MOODY'S ANALYTICS, INC. CREDIT RATINGS AND MOODY'S PUBLICATIONS DO NOT CONSTITUTE OR PROVIDE INVESTMENT OF FINANCIAL ADVICE, AND CREDIT RATINGS AND MOODY'S PUBLICATIONS ARE NOT AND DO NOT PROVIDE RECOMMENDATIONS TO PURCHASE, SELL, OR HOLD PARTICULAR SECURITIES. NEITHER CREDIT RATINGS NOR MOODY'S PUBLICATIONS COMMENT ON THE SUITABILITY OF AN INVESTMENT FOR ANY PARTICULAR INVESTOR. MOODY'S ISSUES ITS CREDIT RATINGS AND PUBLISHES MOODY'S PUBLICATIONS WITH THE EXPECTATION AND UNDERSTANDING THAT EACH INVESTOR WILL, WITH DUE CARE, MAKE ITS OWN STUDY AND EVALUATION OF EACH SECURITY THAT IS UNDER CONSIDERATION FOR PURCHASE, HOLDING, OR SALE.

MOODY'S CREDIT RATINGS AND MOODY'S PUBLICATIONS ARE NOT INTENDED FOR USE BY RETAIL INVESTORS AND IT WOULD BE RECKLESS AND INAPPROPRIATE FOR RETAIL INVESTORS TO USE MOODY'S CREDIT RATINGS OR MOODY'S PUBLICATIONS WHEN MAKING AN INVESTMENT DECISION. IF IN DOUBT YOU SHOULD CONTACT YOUR FINANCIAL OR OTHER PROFESSIONAL ADVISER. ALL INFORMATION CONTAINED HEREIN IS PROTECTED BY LAW, INCLUDING BUT NOT LIMITED TO, COPYRIGHT LAW, AND NONE OF SUCH INFORMATION MAY BE COPIED OR OTHERWISE REPRODUCED, REPACKAGED, FURTHER TRANSMITTED, TRANSFERRED, DISSEMINATED, REDISTRIBUTED OR RESOLD, OR STORED FOR SUBSEQUENT USE FOR ANY SUCH PURPOSE, IN WHOLE OR IN PART, IN ANY FORM OR MANNER OR BY ANY MEANS WHATSOEVER, BY ANY PERSON WITHOUT MOODY'S PRIOR WRITTEN CONSENT.

All information contained herein is obtained by MOODY'S from sources believed by it to be accurate and reliable. Because of the possibility of human or mechanical error as well as other factors, however, all information contained herein is provided "AS IS" without warranty of any kind. MOODY'S adopts all necessary measures so that the information it uses in assigning a credit rating is of sufficient quality and from sources MOODY'S considers to be reliable including, when appropriate, independent third-party sources. However, MOODY'S is not an auditor and cannot in every instance independently verify or validate information received in the rating process or in preparing the Moody's Publications.

To the extent permitted by law, MOODY'S and its directors, officers, employees, agents, representatives, licensors and suppliers disclaim liability to any person or entity for any indirect, special, consequential, or incidental losses or damages whatsoever arising from or in connection with the information contained herein or the use of or inability to use any such information, even if MOODY'S or any of its directors, officers, employees, agents, representatives, licensors or suppliers is advised in advance of the possibility of such losses or damages, including but not limited to: (a) any loss of present or prospective profits or (b) any loss or damage arising where the relevant financial instrument is not the subject of a particular credit rating assigned by MOODY'S.

To the extent permitted by law, MOODY'S and its directors, officers, employees, agents, representatives, licensors and suppliers disclaim liability for any direct or compensatory losses or damages caused to any person or entity, including but not limited to by any negligence (but excluding fraud, willful misconduct or any other type of liability that, for the avoidance of doubt, by law cannot be excluded) on the part of, or any contingency within or beyond the control of, MOODY'S or any of its directors, officers, employees, agents, representatives, licensors or suppliers, arising from or in connection with the information contained herein or the use of or inability to use any such information.

NO WARRANTY, EXPRESS OR IMPLIED, AS TO THE ACCURACY, TIMELINESS, COMPLETENESS, MERCHANTABILITY OR FITNESS FOR ANY PARTICULAR PURPOSE OF ANY SUCH RATING OR OTHER OPINION OR INFORMATION IS GIVEN OR MADE BY MOODY'S IN ANY FORM OR MANNER WHATSOEVER.

Moody's Investors Service, Inc., a wholly-owned credit rating agency subsidiary of Moody's Corporation ("MCO"), hereby discloses that most issuers of debt securities (including corporate and municipal bonds, debentures, notes and commercial paper) and preferred stock rated by Moody's Investors Service, Inc. have, prior to assignment of any rating, agreed to pay to Moody's Investors Service, Inc. for appraisal and rating services rendered by it fees ranging from \$1,500 to approximately \$2,500,000. MCO and MIS also maintain policies and procedures to address the independence of MIS's ratings and rating processes. Information regarding certain affiliations that may exist between directors of MCO and rate entities, and between entities who hold ratings from MIS and have also publicly reported to the SEC an ownership interest in MCO of more than 5%, is posted annually at www.moodys.com under the heading "Investor Relations — Corporate Governance — Director and Shareholder Affiliation Policy."

Additional terms for Australia only: Any publication into Australia of this document is pursuant to the Australian Financial Services License of MOODY'S affiliate, Moody's Investors Service Pty Limited ABN 61 003 399 657AFSL 336969 and/or Moody's Analytics Australia Pty Ltd ABN 94 105 136 972 AFSL 383569 (as applicable). This document is intended to be provided only to "wholesale clients" within the meaning of section 761G of the Corporations Act 2001. By continuing to access this document from within Australia, you represent to MOODY'S that you are, or are accessing the document as a representative of, a "wholesale client" and that neither you nor the entity you represent will directly or indirectly disseminate this document or its contents to "retail clients" within the meaning of section 761G of the Corporations Act 2001. MOODY'S credit rating is an opinion as to the creditworthiness of a debt obligation of the issuer, not on the equity securities of the issuer or any form of security that is available to retail investors. It would be reckless and inappropriate for retail investors to use MOODY'S credit ratings or publications when making an investment decision. If in doubt you should contact your financial or other professional adviser.

Additional terms for Japan only: Moody's Japan K.K. ("MJKK") is a wholly-owned credit rating agency subsidiary of Moody's Group Japan G.K., which is wholly-owned by Moody's Overseas Holdings Inc., a wholly-owned subsidiary of MCO. Moody's SF Japan K.K. ("MSFJ") is a wholly-owned credit rating agency subsidiary of MJKK. MSFJ is not a Nationally Recognized Statistical Rating Organization ("NRSRO"). Therefore, credit ratings assigned by MSFJ are Non-NRSRO Credit Ratings. Non-NRSRO Credit Ratings are assigned by an entity that is not a NRSRO and, consequently, the rated obligation will not qualify for certain types of treatment under U.S. laws. MJKK and MSFJ are credit rating agencies registered with the Japan Financial Services Agency and their registration numbers are FSA Commissioner (Ratings) No. 2 and 3 respectively.

MJKK or MSFJ (as applicable) hereby disclose that most issuers of debt securities (including corporate and municipal bonds, debentures, notes and commercial paper) and preferred stock rated by MJKK or MSFJ (as applicable) have, prior to assignment of any rating, agreed to pay to MJKK or MSFJ (as applicable) for appraisal and rating services rendered by it fees ranging from JPY200,000 to approximately JPY350,000,000.

MJKK and MSFJ also maintain policies and procedures to address Japanese regulatory requirements.

REPORT NUMBER 1041359

MOODY'S INVESTORS SERVICE